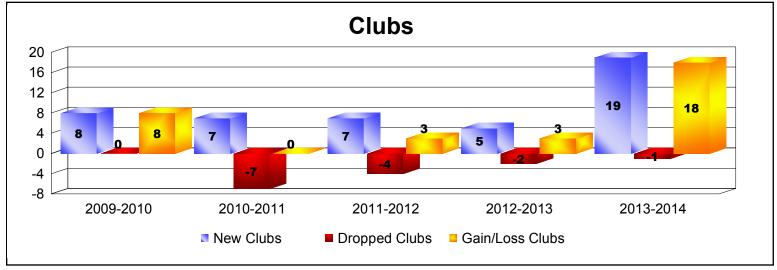
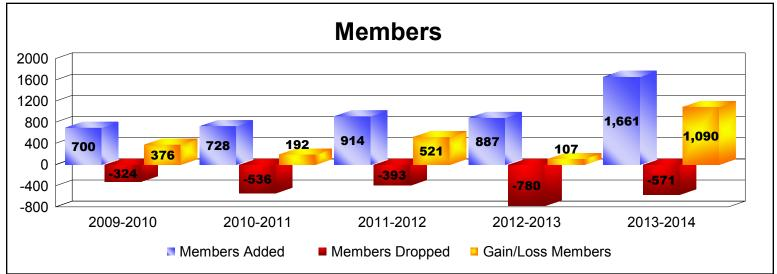
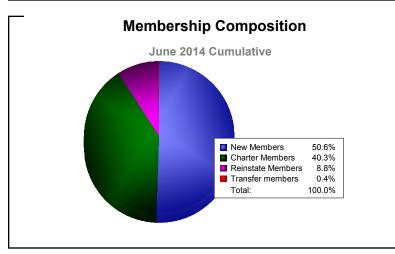
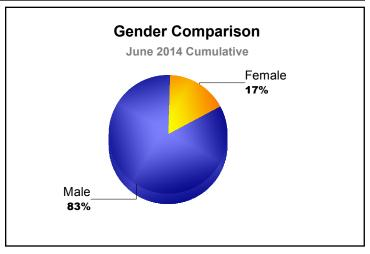
District 323E2 As of June 2014 Cumulative

Year	New Clubs	Dropped Clubs	Gain/ Loss Clubs	New Members	Charter Members	Reinstate Members	Transfer Members	Total Member Added	Total Members Dropped	Gain/ Loss Members
2009-2010	8	0	8	460	213	12	15	700	-324	376
2010-2011	7	-7	0	514	173	37	4	728	-536	192
2011-2012	7	-4	3	696	150	53	15	914	-393	521
2012-2013	5	-2	3	534	177	171	5	887	-780	107
2013-2014	19	-1	18	840	669	146	6	1661	-571	1090
Average	9	-3	6	609	276	84	9	978	-521	457









MBR0065 Page 1 of 1 9/2/2014 12:30:30PM